# APEX 泰鼎

© March 2025 Apex International Co., Ltd.

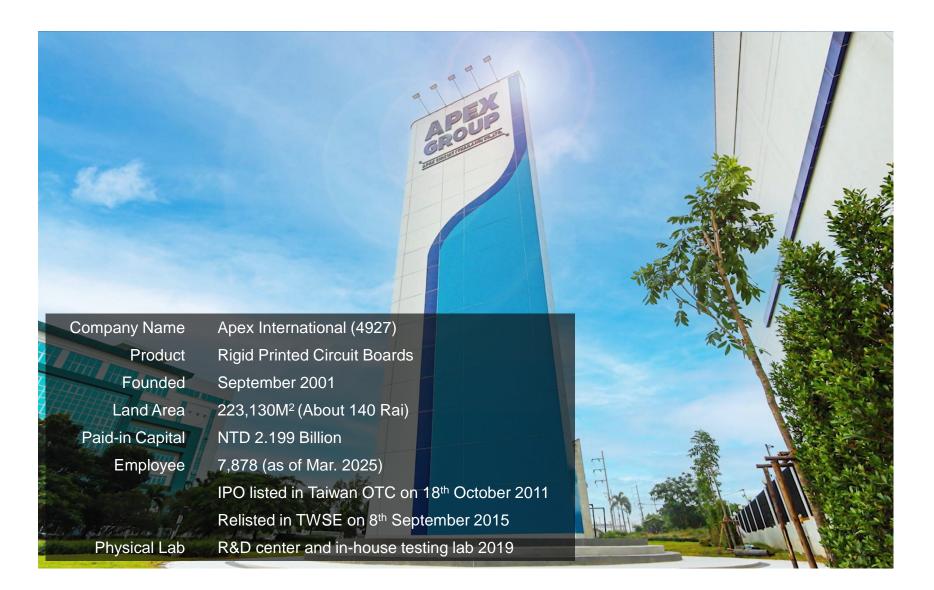


 Apex's statement of its current expectations are forward looking statements which are subject to significant risks and uncertainties. Actual results may differ materially from those contained in any forward looking statements.

本簡報資料中所提供之資訊並未明示或暗示的表達或保證其具有正確性、完整性、或可靠性,亦不代表本公司、產業狀況或後續重大發展的完整論述。

#### **Company Profile**





#### **Certificates**

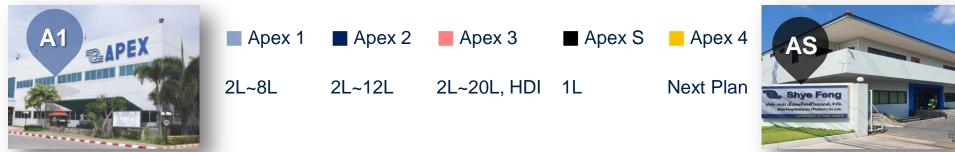












#### Valuable Customers





C*					EMS Partner		
Arcelik	Freebox	Sony	Canon	LG	Pegatron	Flextronics	Amazon
Airties	Vantiva	Panasonic	Epson	Samsung	Foxconn	Gemtek	Western Digital
	Sagemcom	Sharp	Kyocera	SL	Jabil	Mitrastar	Commscope
*1	Valeo	Toshiba	Brother	Humax	Goertek	Merry	HP
Skyworth	_	Daikin	Pioneer		Tymphany	QSI	Watchfire
Sungrow	Bosch	Mitsubishi Sanda			Quanta	Inventec	Daktronics
HKC	Continental				Chicony	New Kinpo Group	

#### TIGO Harman Aptiv

Seagate



#### **2024 Fourth Quarter Financial Results**



Unit: NTD Million, unless otherwise stated

	4Q24	3Q24	QoQ	4Q23	YoY
Revenue	3,081	3,426	(10.1%)	3,085	(0.1%)
Gross Profit	(14)	13	(205.9%)	99	(114.0%)
Gross Margin	(0.4%)	0.4%	(0.8ppts)	3.2%	(3.6ppts)
Operating Expenses	458	472	(2.9%)	395	15.9%
Operating Profit	(472)	(459)	(2.8%)	(297)	(59.1%)
<b>Operating Margin</b>	(15.3%)	(13.4%)	(1.9ppts)	(9.6%)	(5.7ppts)
Non-operating Items	(193)	(54)	(259.2%)	(71)	(170.8%)
Net Profit*	(655)	(511)	(28.2%)	(361)	(81.4%)
Net Margin	(21.3%)	(14.9%)	(6.4ppts)	(11.7%)	(9.6ppts)
EPS(NTD)	(3.23)	(2.69)	(20.0%)	(1.90)	(70.0%)

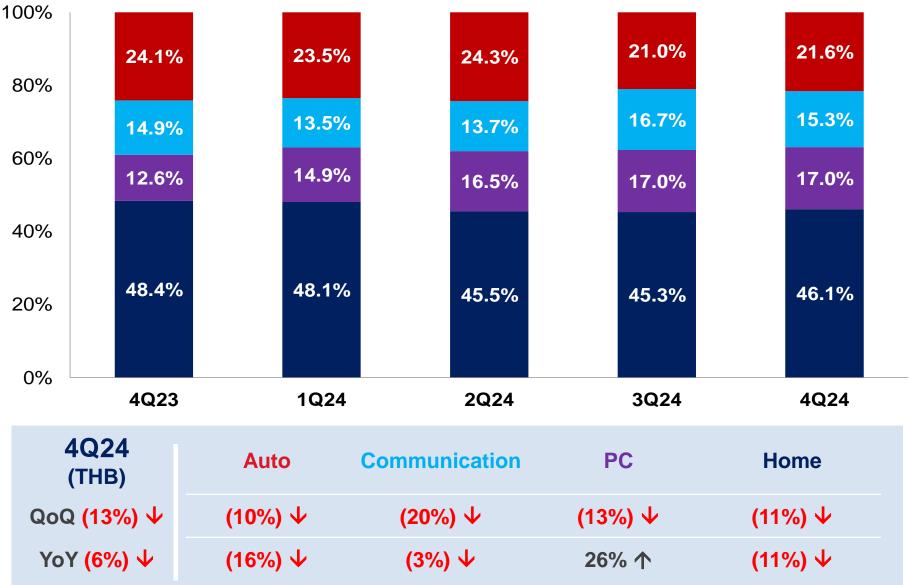


#### Unit: NTD Million, unless otherwise stated

	2024	2023	YoY
Revenue	12,459	12,628	(1.3%)
Gross Profit	304	1,028	(70.5%)
Gross Margin	2.4%	8.1%	(5.7ppts)
Operating Expenses	1,774	1,633	8.7%
Operating Profit	(1,471)	(605)	(143.3%)
<b>Operating Margin</b>	(11.8%)	(4.8%)	(7.0ppts)
Non-operating Items	(334)	(201)	(65.9%)
Net Profit*	(1,791)	(797)	(124.7%)
Net Margin	(14.4%)	(6.3%)	(8.1ppts)
EPS(NTD)	(9.21)	(4.20)	(119.2%)

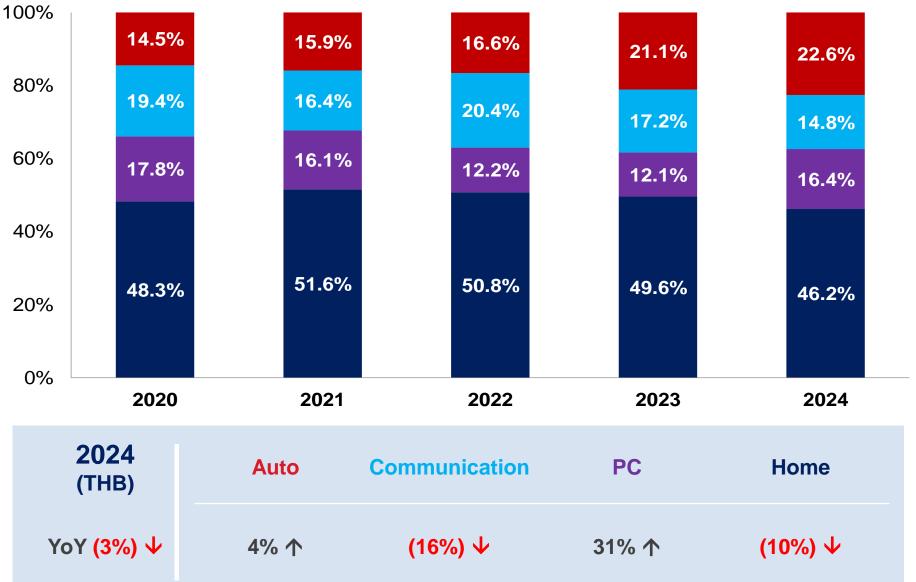
### **Quarterly Revenue by Product Mix**





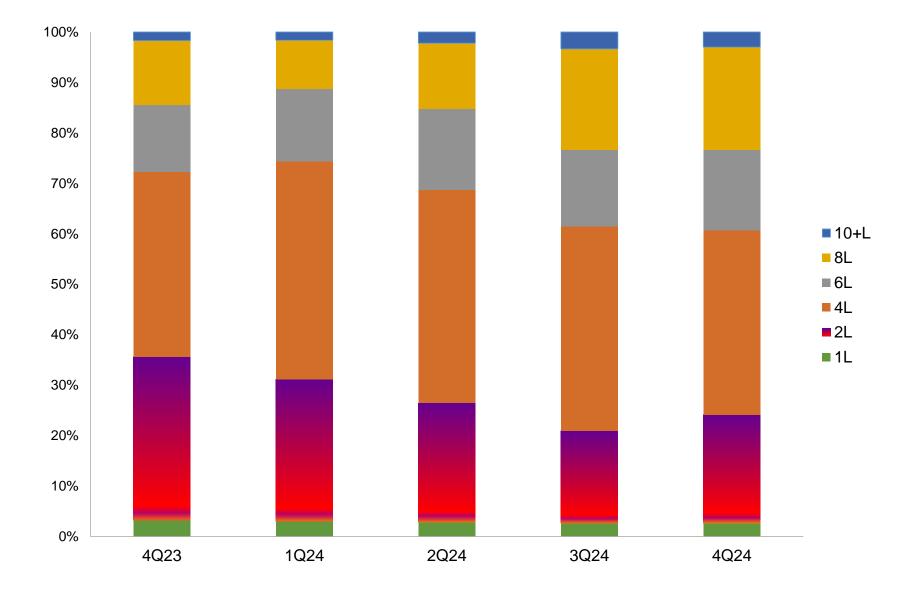
## **2024 Revenue by Product Mix**





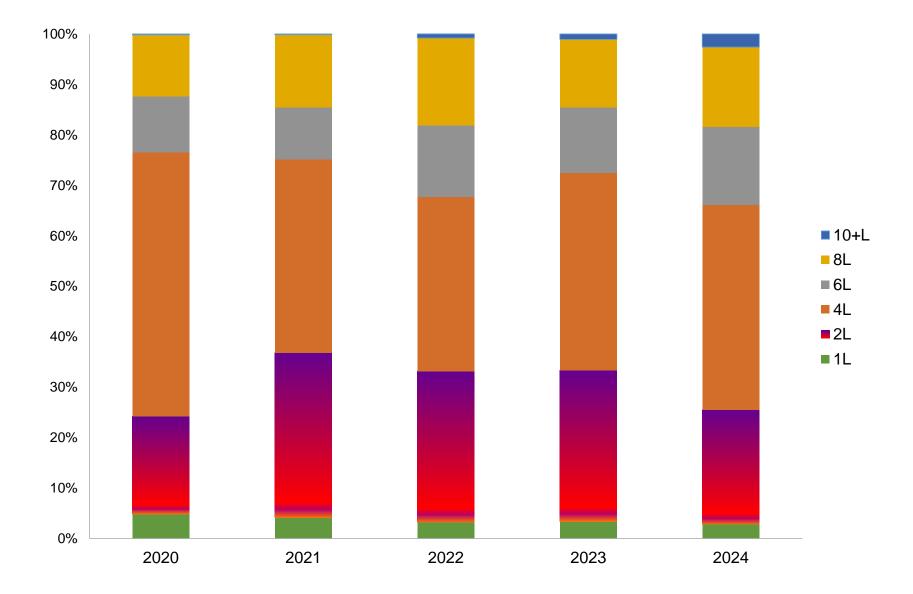
#### **Quarterly Revenue by Layer Count**





#### **2024 Revenue by Layer Count**









### APEX ESG From Compliance to Competitiveness







Solar Project 1<sup>st</sup> Target: RE 10%

Lean Project 1<sup>st</sup> Target: Reduce Energy by 8% Aqua Project Est. 1<sup>st</sup> Target: 40% Recycled Water



1 × 1 9 94

# NEWS CENTER





2024.09.12 Apex GREEN Project Phase 1 of the Apex Solar Project has completed, with an expected annual carbon...



2024.09.13 News Story Representative Chang Chun-Fu visited Apex.



2024.11.19 News Story

Apex Corporate Governance Team Member Po-Hsuan, Wu won the Sustainable...



2024.12.11 News Story Apex won the Silver Award in the TCSA Corporate Sustainability Reports Awar...





