

APEX 泰鼎



© June 2025 Apex International Co., Ltd.

Safe Harbor Notice



- Apex's statement of its current expectations are forward looking statements which are subject to significant risks and uncertainties.
Actual results may differ materially from those contained in any forward looking statements.
- 本簡報資料中所提供之資訊並未明示或暗示的表達或保證其具有正確性、完整性、或可靠性，亦不代表本公司、產業狀況或後續重大發展的完整論述。

Company Profile



Company Name	Apex International (4927)
Product	Rigid Printed Circuit Boards
Founded	September 2001
Land Area	282,005M ² (About 166 Rai)
Paid-in Capital	NTD 2.199 Billion
Employee	7,609 (as of Apr. 2025)
	IPO listed in Taiwan OTC on 18 th October 2011
	Relisted in TWSE on 8 th September 2015
Physical Lab	R&D center and in-house testing lab 2019

Certificates



IATF 16949 汽車業品質管理系統證書
Certificate upgraded in Jul. 2023 & Jan. 2024
Apex 1 & 2

ISO 14001環境管理系統證書
Certificate upgraded in Oct. 2023 & Dec. 2022
Apex 1 & 2

ISO 9001品質管理系統證書
Certificate upgraded in Jul. 2023 & Jan. 2024
Apex 1 & 2

ISO 45001職業衛生安全管理系統證書
Certificate upgraded in Jan. 2023
Apex 1 & 2

ISO 17025實驗室品質管理系統證書
Certificate upgraded in Feb. 2024
Apex 2

ISO 27001資訊安全管理系統證書
Certificate upgraded in Aug. 2023
Apex Group

ISO 14064-1:2018溫室氣體盤查認證
Certificate upgraded in May. 2025
Apex Group

Green Procurement Standards
Sony/Canon Hi-Tech in 2022 & 2022
Apex Group



APEX Factory



- Apex 1
2L~8L
- Apex 2
4L~12L
- Apex 3
8L~20L, HDI
- Apex S
1L
- Apex 4
Next Plan



Valuable Customers



Arcelik
Airties



Freebox
Vantiva
Sagemcom



Sony
Panasonic
Sharp
Toshiba



LG
Samsung
SL
Humax

EMS Partner

Pegatron
Foxconn
Jabil
Goertek
Tymphony
Quanta
Chicony

Flextronics
Gemtek
Mitrastar
Merry
QSI
Inventec
New Kinpo Group



Amazon
Western Digital
Commscope
HP
Watchfire
Daktronics

Seagate
TIGO
Harman
Aptiv



Skyworth
Sungrow
HKC



Valeo
Bosch
Continental

Daikin
Mitsubishi Sanda
Pioneer

Canon
Epson
Kyocera
Brother

2025 First Quarter Financial Results

Quarterly Results: (QoQ/YoY Comparison)

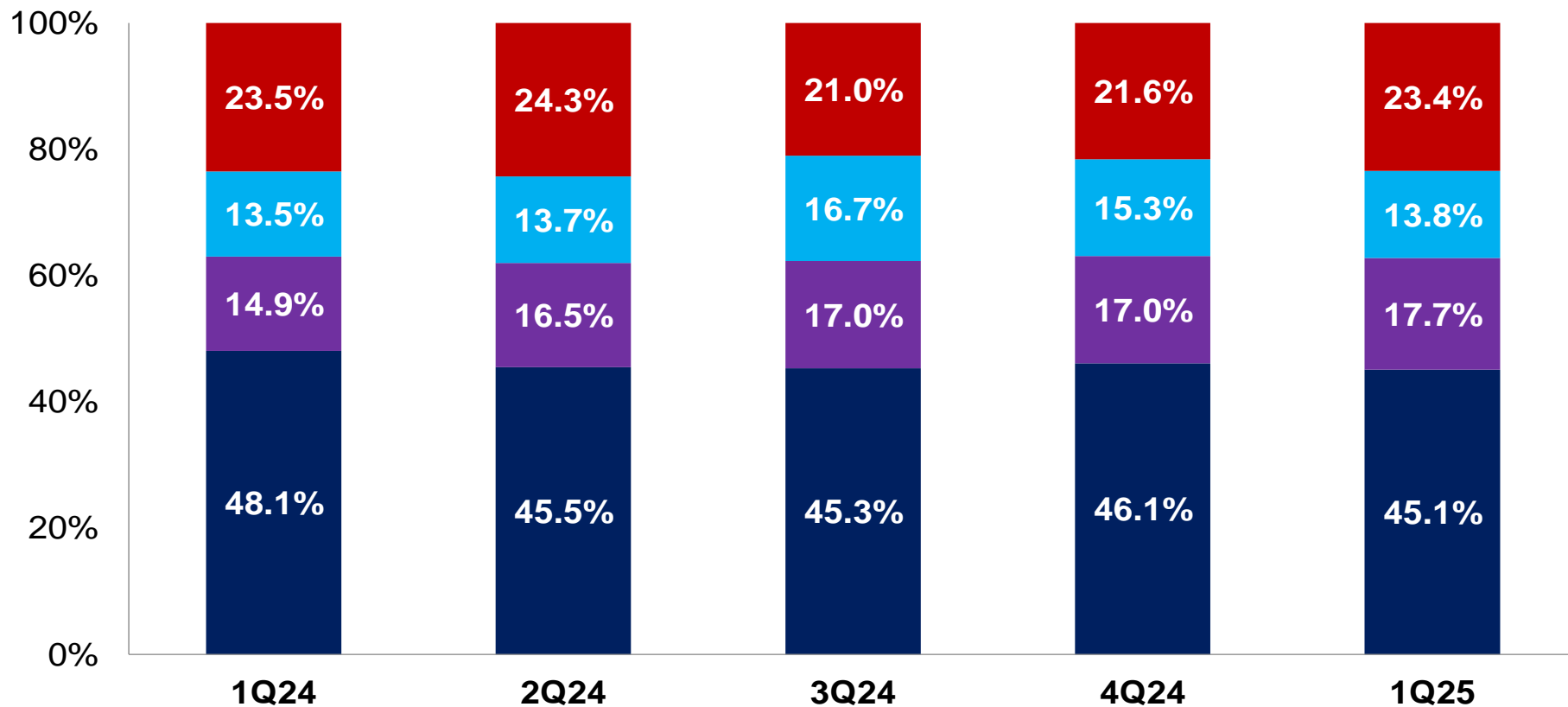


Unit: NTD Million, unless otherwise stated

	1Q25	4Q24	QoQ	1Q24	YoY
Revenue	3,137	3,081	1.8%	2,815	11.4%
Gross Profit	151	(14)	1192.7%	189	(20.1%)
Gross Margin	4.8%	(0.4%)	5.2ppts	6.7%	(1.9ppts)
Operating Expenses	384	458	(16.3%)	420	(8.7%)
Operating Profit	(233)	(472)	50.7%	(231)	(0.5%)
Operating Margin	(7.4%)	(15.3%)	7.9ppts	(8.2%)	0.8ppts
Non-operating Items	(62)	(193)	67.8%	(54)	(15.8%)
Net Profit*	(294)	(655)	55.1%	(284)	(3.3%)
Net Margin	(9.4%)	(21.3%)	11.9ppts	(10.1%)	0.7ppts
EPS(NTD)	(1.34)	(3.23)	58.5%	(1.50)	10.7%

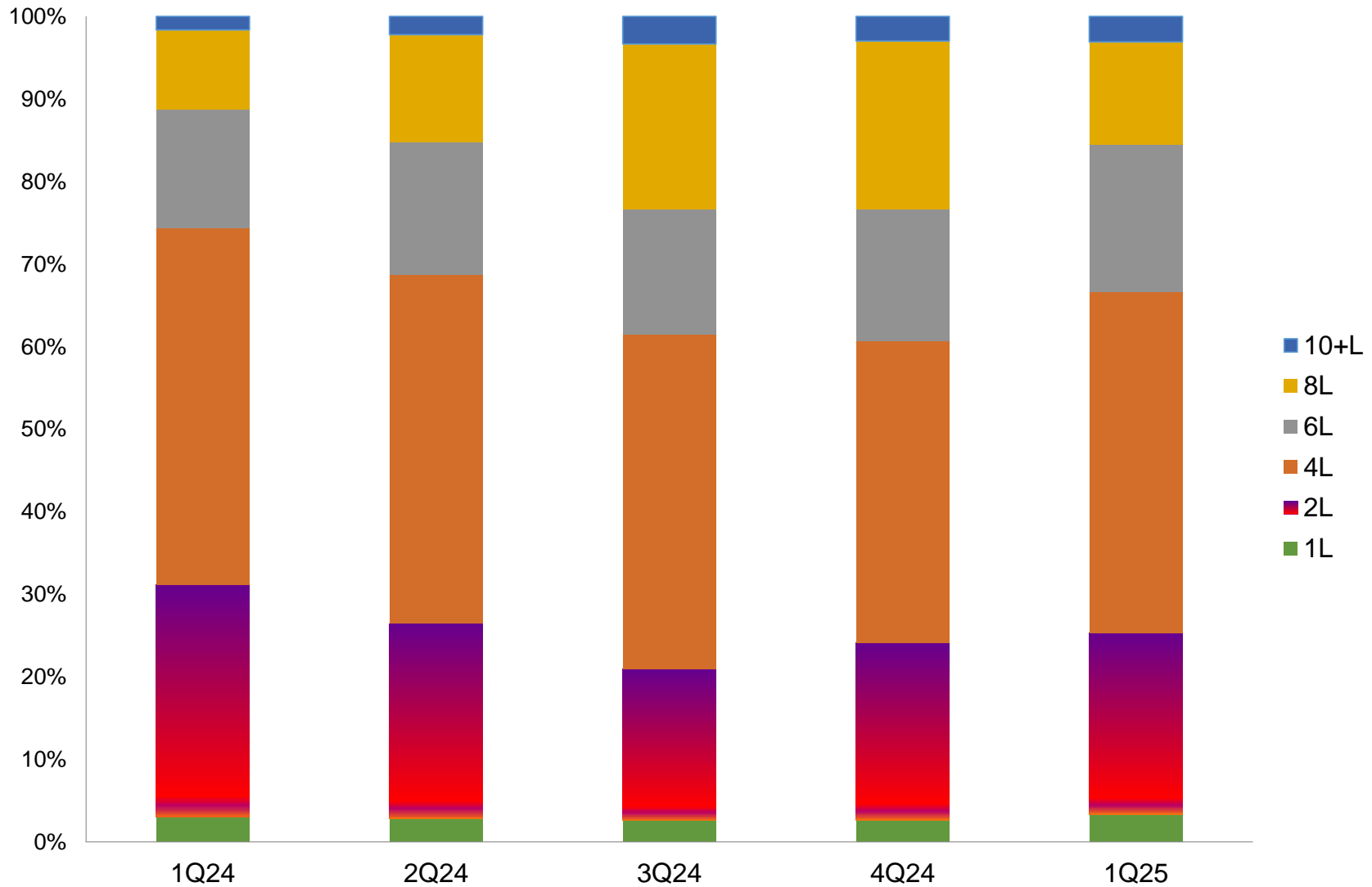
*Net Profit Attributable to Owners of Parent

Quarterly Revenue by Product Mix



1Q25 (THB)	Auto	Communication	PC	Home
	9% ↑	(10%) ↓	4% ↑	(2%) ↓
	YoY 2% ↑	4% ↑	20% ↑	(5%) ↓

Quarterly Revenue by Layer Count





APEX ESG

From Compliance to Competitiveness



GREEN Project



Solar Project

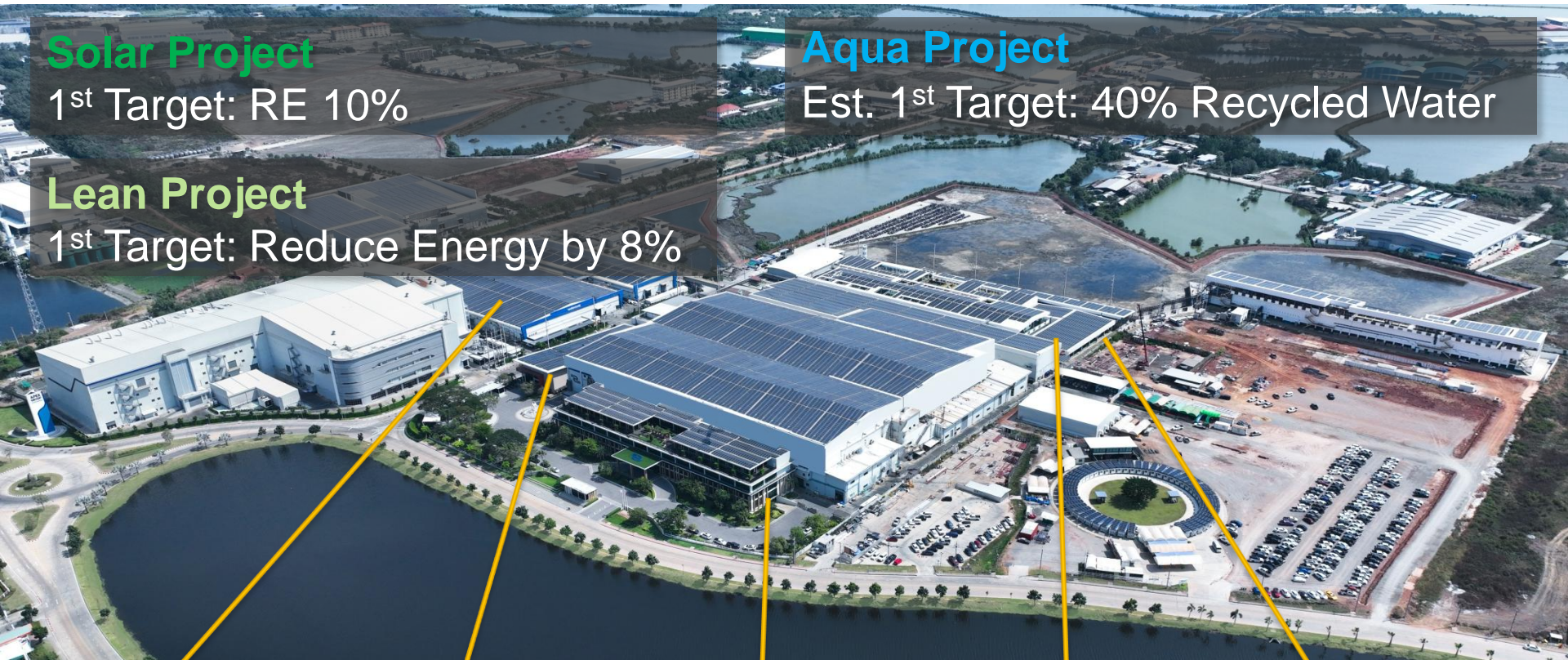
1st Target: RE 10%

Lean Project

1st Target: Reduce Energy by 8%

Aqua Project

Est. 1st Target: 40% Recycled Water



Warehouse



Canteen



Head Office and Rooftop



New Water Plant and FG



Water Treatment

GREEN Project



NEWS CENTER



2025.03.28 News Story

Apex's operations were not affected by the Myanmar earthquake.



2025.04.11 Sustainable Community

2025 Apex Songkran Festival Celebration Kicks Off, Fostering a Diverse and...





2025.05.02 Corporate Governance

Apex ranked in the top 5% of the electronics category in the Corporate Governance...



2025.05.28 Board of Directors Resolution

Apex held the 2025 Annual General Meeting and successfully completed the r...



ESG REPORT

A photograph of the ornate, multi-tiered spires of a Thai temple, likely Wat Arun, with the text "Thank You" overlaid in the center. The spires are covered in intricate mosaic work and colorful decorations. The sky is clear blue, and some green foliage is visible on the right side.

Thank You